Chapter 9: Memory Management

- Background
- Swapping
- Contiguous Allocation
- Paging
- Segmentation
- Segmentation with Paging

Operating System Concepts



Background

- Program must be brought into memory and placed within a process for it to be run.
- *Input queue* collection of processes on the disk that are waiting to be brought into memory to run the program.
- User programs go through several steps before being run.



Address binding of instructions and data to memory addresses can happen at three different stages.

- Compile time: If memory location known a priori, absolute code can be generated; must recompile code if starting location changes.
- **Load time**: Must generate *relocatable* code if memory location is not known at compile time.
- Execution time: Binding delayed until run time if the process can be moved during its execution from one memory segment to another. Need hardware support for address maps (e.g., base and limit registers).

Operating System Concepts

9.3

Silberschatz, Galvin and Gagne ©2002

Multistep Processing of a User Program Source program compiler or assembler linkage editor loader linking li



Logical vs. Physical Address Space

- The concept of a logical address space that is bound to a separate physical address space is central to proper memory management.
 - Logical address generated by the CPU; also referred to as virtual address.
 - Physical address address seen by the memory unit.
- Logical and physical addresses are the same in compiletime and load-time address-binding schemes; logical (virtual) and physical addresses differ in execution-time address-binding scheme.

Operating System Concepts

9.5

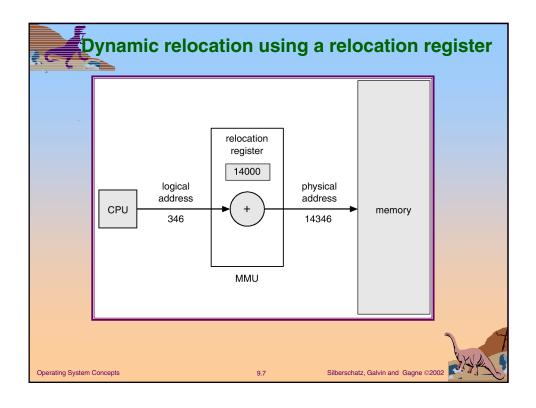
Silberschatz, Galvin and Gagne ©2002



Memory-Management Unit (мми)

- Hardware device that maps virtual to physical address.
- In MMU scheme, the value in the relocation register is added to every address generated by a user process at the time it is sent to memory.
- The user program deals with *logical* addresses; it never sees the *real* physical addresses.





Dynamic Loading

- Routine is not loaded until it is called
- Better memory-space utilization; unused routine is never loaded.
- Useful when large amounts of code are needed to handle infrequently occurring cases.
- No special support from the operating system is required implemented through program design.



Dynamic Linking

- Linking postponed until execution time.
- Small piece of code, *stub*, used to locate the appropriate memory-resident library routine.
- Stub replaces itself with the address of the routine, and executes the routine.
- Operating system needed to check if routine is in processes' memory address.
- Dynamic linking is particularly useful for libraries.



Operating System Concepts

9.9

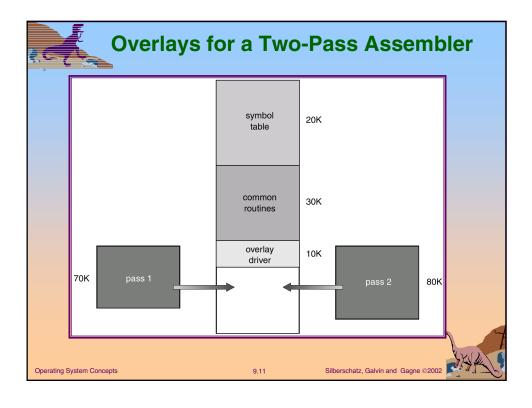
Silberschatz, Galvin and Gagne ©2002



Overlays

- Keep in memory only those instructions and data that are needed at any given time.
- Needed when process is larger than amount of memory allocated to it.
- Implemented by user, no special support needed from operating system, programming design of overlay structure is complex

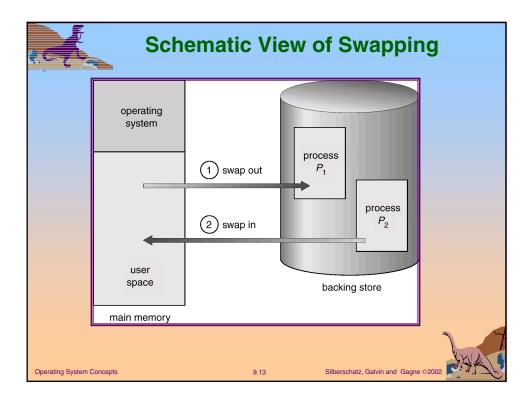




Swapping

- A process can be swapped temporarily out of memory to a backing store, and then brought back into memory for continued execution.
- Backing store fast disk large enough to accommodate copies of all memory images for all users; must provide direct access to these memory images.
- Roll out, roll in swapping variant used for priority-based scheduling algorithms; lower-priority process is swapped out so higher-priority process can be loaded and executed.
- Major part of swap time is transfer time; total transfer time is directly proportional to the amount of memory swapped.
- Modified versions of swapping are found on many systems, i.e., UNIX, Linux, and Windows.

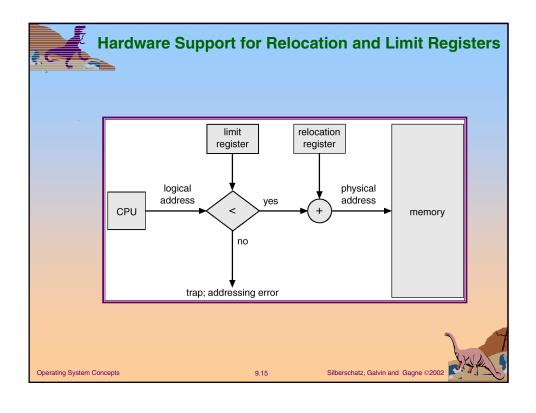
Silberschatz, Galvin and Gagne ©2002

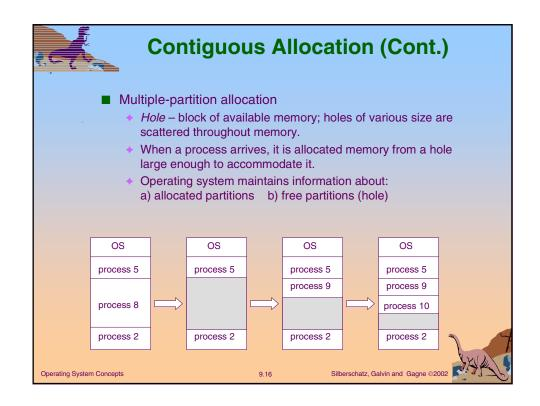


Contiguous Allocation

- Main memory usually into two partitions:
 - Resident operating system, usually held in low memory with interrupt vector.
 - User processes then held in high memory.
- Single-partition allocation
 - Relocation-register scheme used to protect user processes from each other, and from changing operating-system code and data.
 - Relocation register contains value of smallest physical address; limit register contains range of logical addresses – each logical address must be less than the limit register.

nd Gagne ©2002





Dynamic Storage-Allocation Problem

How to satisfy a request of size *n* from a list of free holes.

- **First-fit**: Allocate the *first* hole that is big enough.
- **Best-fit**: Allocate the *smallest* hole that is big enough; must search entire list, unless ordered by size. Produces the smallest leftover hole.
- Worst-fit: Allocate the *largest* hole; must also search entire list. Produces the largest leftover hole.

First-fit and best-fit better than worst-fit in terms of speed and storage utilization.

Operating System Concepts

9.17

Silberschatz, Galvin and Gagne ©2002



Fragmentation

- External Fragmentation total memory space exists to satisfy a request, but it is not contiguous.
- Internal Fragmentation allocated memory may be slightly larger than requested memory; this size difference is memory internal to a partition, but not being used.
- Reduce external fragmentation by compaction
 - Shuffle memory contents to place all free memory together in one large block.
 - Compaction is possible only if relocation is dynamic, and is done at execution time.
 - I/O problem
 - ✓ Latch job in memory while it is involved in I/O.
 - ✓ Do I/O only into OS buffers.





Paging

- Logical address space of a process can be noncontiguous; process is allocated physical memory whenever the latter is available.
- Divide physical memory into fixed-sized blocks called **frames** (size is power of 2, between 512 bytes and 8192 bytes).
- Divide logical memory into blocks of same size called **pages**.
- Keep track of all free frames.
- To run a program of size *n* pages, need to find *n* free frames and load program.
- Set up a page table to translate logical to physical addresses.
- Internal fragmentation.



Operating System Concepts

9.19

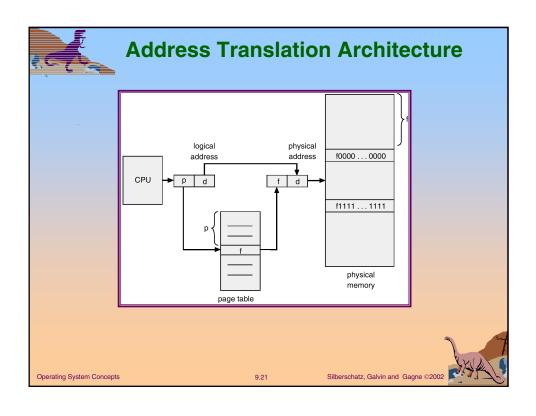
Silberschatz, Galvin and Gagne ©2002

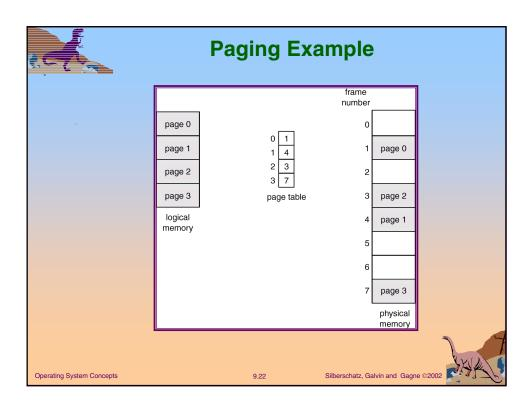



Address Translation Scheme

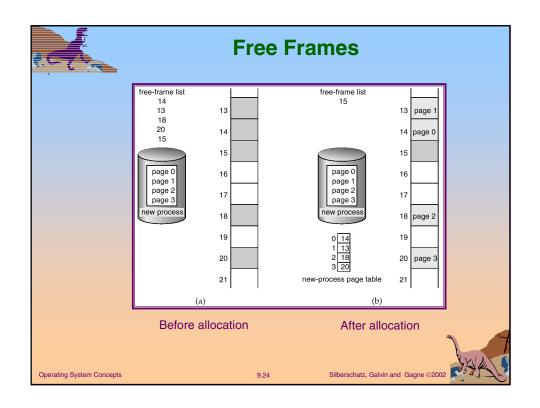
- Address generated by CPU is divided into:
 - Page number (p) used as an index into a page table which contains base address of each page in physical memory.
 - Page offset (d) combined with base address to define the physical memory address that is sent to the memory unit.













Implementation of Page Table

- Page table is kept in main memory.
- Page-table base register (PTBR) points to the page table.
- Page-table length register (PRLR) indicates size of the page table.
- In this scheme every data/instruction access requires two memory accesses. One for the page table and one for the data/instruction.
- The two memory access problem can be solved by the use of a special fast-lookup hardware cache called associative memory or translation look-aside buffers (TLBs)

Operating System Concepts



Associative Memory

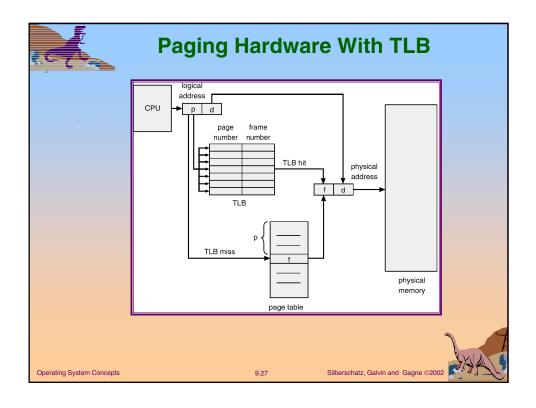
■ Associative memory – parallel search

Page #	Frame #

Address translation (A', A'')

- If A' is in associative register, get frame # out.
- Otherwise get frame # from page table in memory





Effective Access Time

- Associative Lookup = ε time unit
- Assume memory cycle time is 1 microsecond
- Hit ratio percentage of times that a page number is found in the associative registers; ration related to number of associative registers.
- Hit ratio = α
- Effective Access Time (EAT)

EAT =
$$(1 + \varepsilon) \alpha + (2 + \varepsilon)(1 - \alpha)$$

= $2 + \varepsilon - \alpha$

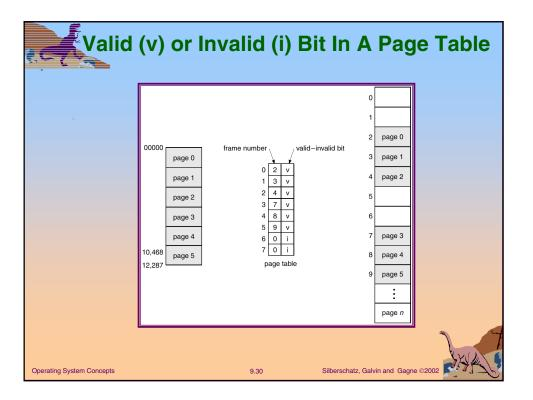


- Memory protection implemented by associating protection bit with each frame.
- *Valid-invalid* bit attached to each entry in the page table:
 - "valid" indicates that the associated page is in the process' logical address space, and is thus a legal page.
 - "invalid" indicates that the page is not in the process' logical address space.

Operating System Concepts

9.29

Silberschatz, Galvin and Gagne @2002



Page Table Structure Hierarchical Paging Hashed Page Tables Inverted Page Tables Operating System Concepts Page Table Structure Silberschatz, Galvin and Gagne © 2002

Hierarchical Page Tables Break up the logical address space into multiple page tables. A simple technique is a two-level page table. Operating System Concepts 9.32 Silberschatz, Galvin and Gagne ©2002



Two-Level Paging Example

- A logical address (on 32-bit machine with 4K page size) is divided into:
 - a page number consisting of 20 bits.
 - a page offset consisting of 12 bits.
- Since the page table is paged, the page number is further divided into:
 - a 10-bit page number.
 - a 10-bit page offset.
- Thus, a logical address is as follows:

page number		nber	page offset
	$p_{\rm i}$	p_2	d
	10	10	12

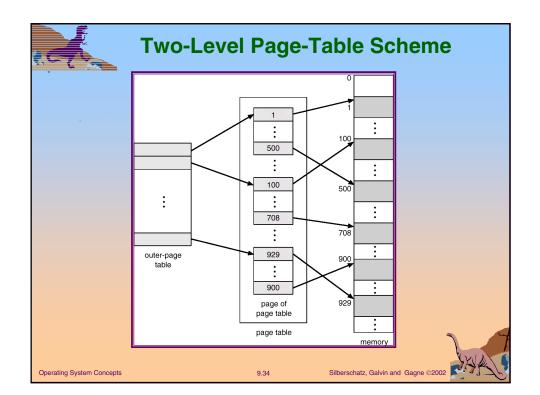
where p_i is an index into the outer page table, and p_2 is the displacement within the page of the outer page table.

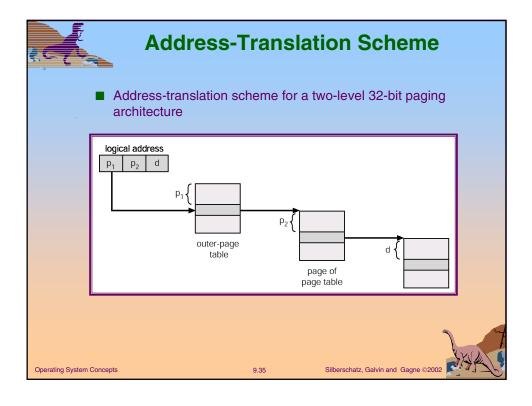
Operating System Concepts

9.33

Silberschatz, Galvin and Gagne ©2002





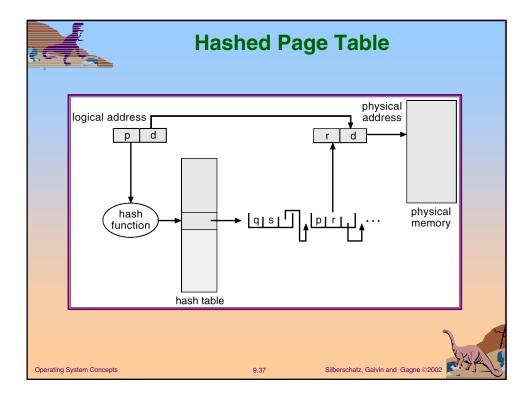


Hashed Page Tables

- Common in address spaces > 32 bits.
- The virtual page number is hashed into a page table. This page table contains a chain of elements hashing to the same location.
- Virtual page numbers are compared in this chain searching for a match. If a match is found, the corresponding physical frame is extracted.

Operating System Concepts

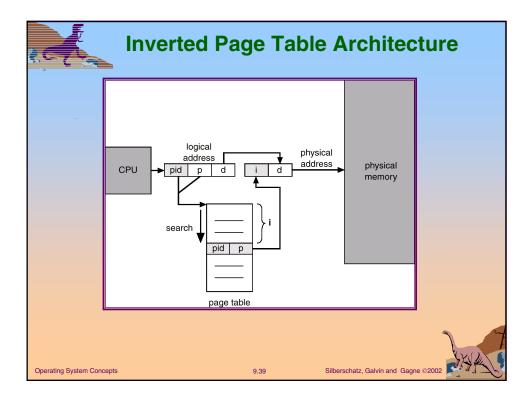
Silberschatz, Galvin and Gagne @2002



Inverted Page Table

- One entry for each real page of memory.
- Entry consists of the virtual address of the page stored in that real memory location, with information about the process that owns that page.
- Decreases memory needed to store each page table, but increases time needed to search the table when a page reference occurs.
- Use hash table to limit the search to one or at most a few page-table entries.





Shared Pages

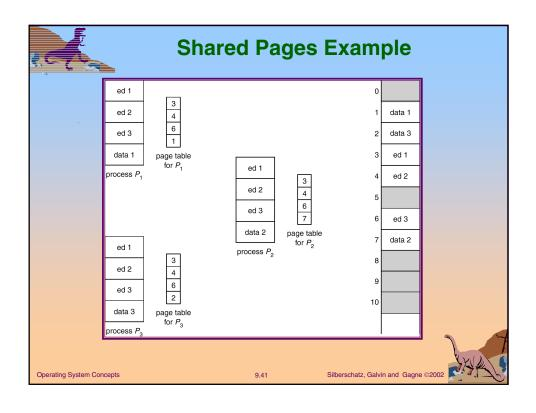
■ Shared code

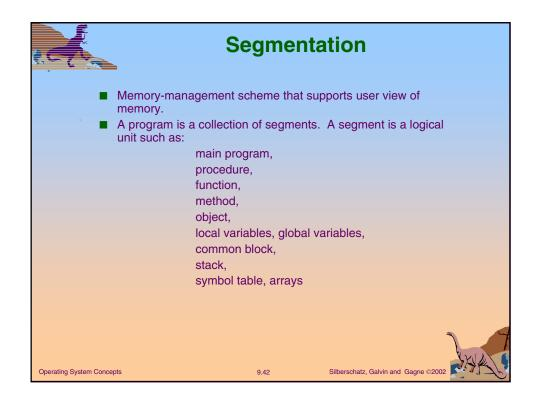
- One copy of read-only (reentrant) code shared among processes (i.e., text editors, compilers, window systems).
- Shared code must appear in same location in the logical address space of all processes.

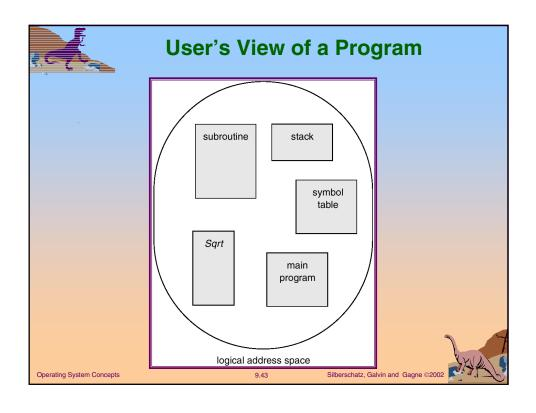
■ Private code and data

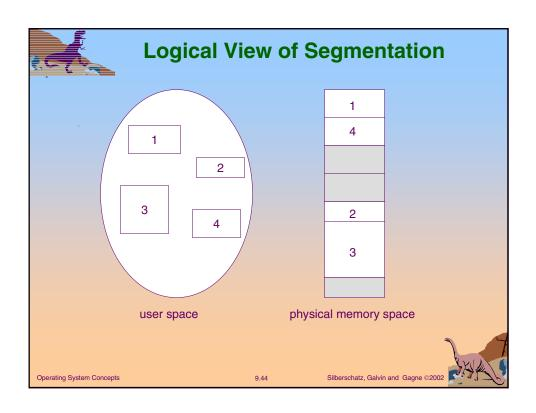
- Each process keeps a separate copy of the code and data.
- The pages for the private code and data can appear anywhere in the logical address space.











Segmentation Architecture

- Logical address consists of a two tuple:
 - <segment-number, offset>,
- Segment table maps two-dimensional physical addresses; each table entry has:
 - base contains the starting physical address where the segments reside in memory.
 - ♦ limit specifies the length of the segment.
- Segment-table base register (STBR) points to the segment table's location in memory.
- Segment-table length register (STLR) indicates number of segments used by a program;

segment number s is legal if s < STLR.



Operating System Concepts

9.45

Silberschatz Galvin and Gagne @2002



Segmentation Architecture (Cont.)

- Relocation.
 - + dynamic
 - by segment table
- Sharing.
 - shared segments
 - same segment number
- Allocation.
 - first fit/best fit
 - external fragmentation



Operating System Concepts

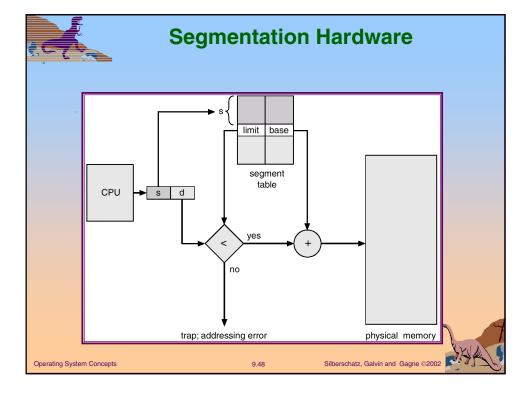


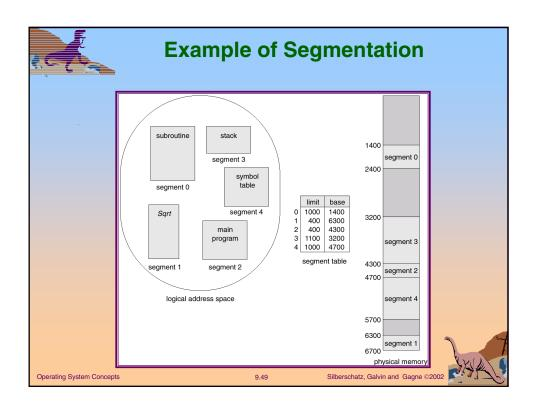
- Protection. With each entry in segment table associate:
 - validation bit = 0 ⇒ illegal segment
 - read/write/execute privileges
- Protection bits associated with segments; code sharing occurs at segment level.
- Since segments vary in length, memory allocation is a dynamic storage-allocation problem.
- A segmentation example is shown in the following diagram

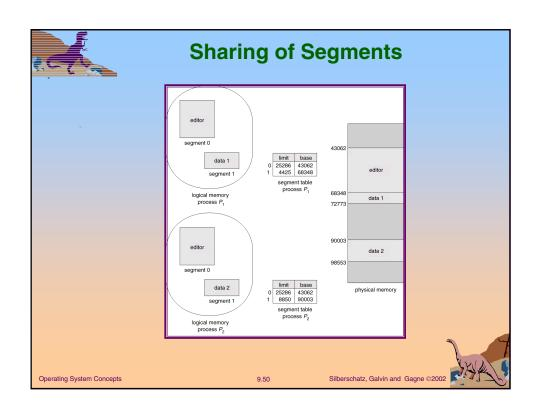
Operating System Concepts

9.47

Silberschatz, Galvin and Gagne ©2002









- The MULTICS system solved problems of external fragmentation and lengthy search times by paging the segments.
- Solution differs from pure segmentation in that the segment-table entry contains not the base address of the segment, but rather the base address of a page table for this segment.

Operating System Concepts

9.51

Silberschatz, Galvin and Gagne ©2002

MULTICS Address Translation Scheme Ogcal address segment table segment table for segments Page table for segments Silberschatz, Galvin and Gagne ©2002

